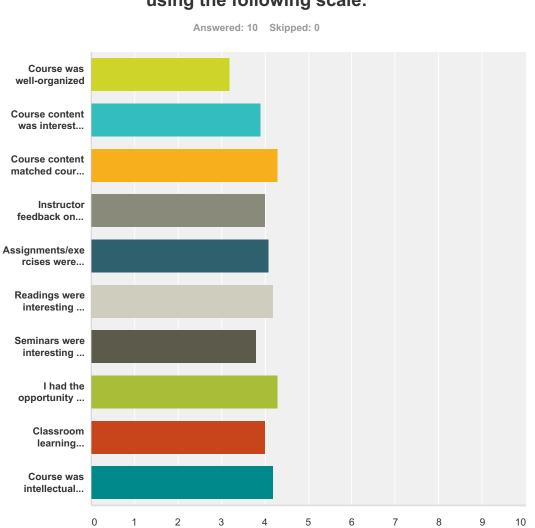


Answer Choices	Responses	
Admitted MPA student: 1st year	50.00%	5
Admitted MPA student: 2nd year	20.00%	2
Admitted MPA student: 3rd year or more	30.00%	3
Other (graduate special student or undergraduate student)	0.00%	0
Total	1	0

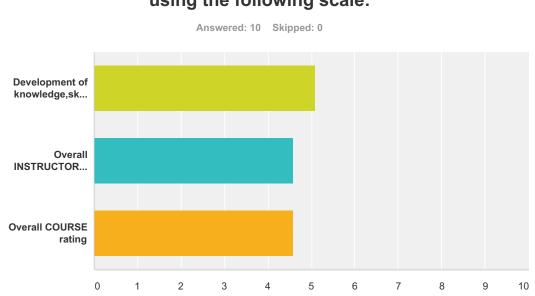
Q1 Your Student Status:



	Rarely	Occasionally	Sometimes	Frequently	Almost Always	Total	Weighted Average
Course was well-organized	20.00%	0.00%	40.00%	20.00%	20.00%		
	2	0	4	2	2	10	3.20
Course content was interesting & presented clearly	10.00%	0.00%	10.00%	50.00%	30.00%		
	1	0	1	5	3	10	3.90
Course content matched course objectives	10.00%	0.00%	0.00%	30.00%	60.00%		
	1	0	0	3	6	10	4.30
Instructor feedback on coursework was useful & timely	10.00%	0.00%	10.00%	40.00%	40.00%		
	1	0	1	4	4	10	4.00
Assignments/exercises were interesting & relevant	10.00%	0.00%	10.00%	30.00%	50.00%		
	1	0	1	3	5	10	4.10
Readings were interesting & relevant	0.00%	10.00%	10.00%	30.00%	50.00%		
5 5	0	1	1	3	5	10	4.20
Seminars were interesting & relevant	10.00%	0.00%	20.00%	40.00%	30.00%		
-	1	0	2	4	3	10	3.80

MPA Fall 2014 Elective Survey: Using GIS (Spatial Analysis & Mapping) in Public Service

I had the opportunity to participate in class	0.00% 0	10.00% 1	10.00% 1	20.00%	60.00% 6	10	4.30
Classroom learning environment was supportive & respectful for all	10.00% 1	0.00% 0	20.00%	20.00%	50.00% 5	10	4.00
Course was intellectually challenging	10.00%	0.00% 0	10.00% 1	20.00%	60.00%	10	4.20

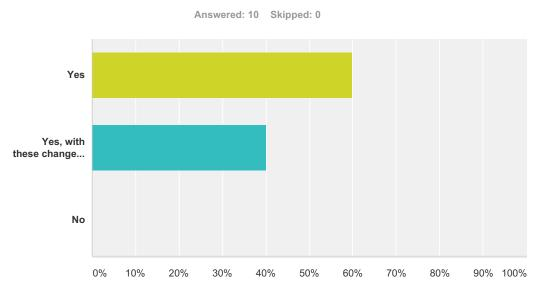


	Very Poor	Poor	Fair	Good	Very Good	Excellent	Total	Weighted Average
Development of knowledge, skills and abilities	0.00%	10.00%	0.00%	10.00%	30.00%	50.00%		
	0	1	0	1	3	5	10	5.10
Overall INSTRUCTOR rating	10.00%	0.00%	0.00%	20.00%	50.00%	20.00%		
	1	0	0	2	5	2	10	4.60
Overall COURSE rating	10.00%	0.00%	0.00%	10.00%	70.00%	10.00%		
	1	0	0	1	7	1	10	4.60

Q3 Please rate the quality of the course using the following scale:

Public Service

Q4 Should the MPA program offer this course again?



Answer Choices	Responses		
Yes	60.00%	6	
Yes, with these changes (describe changes in comment field)	40.00%	4	
No	0.00%	0	
Total		10	

Q5 OTHER COMMENTS

Answered: 4 Skipped: 6