

Score Report

Issued: August 5, 2022

BRET M MANZEL 5822 HANNAH PIERCE RD W APT R UNIVERSITY PLACE, WA 98467

TEST RESULTS

Test Date Your Test Score National Benchmark
102 Elementary Education Subtest I July 30, 2022 253 220

To determine if your test score meets a state's minimum passing requirement, please refer to your state score report or go to www.nestest.com.

Score Reporting

Your score has been released to the following state(s) and/or institution(s): State(s): Washington

Institution(s): 234 The Evergreen State College (Olympia)

TESTING HISTORY

Highest Score as of August 5, 2022

TestTest DateYour Test ScoreNational Benchmark102 Elementary Education Subtest IJuly 30, 2022253220

Examinee Name: BRET MANZEL Social Security Number: XXX-X3-2129

For privacy/confidentiality reasons, only the last five digits of your social security number are reported on all score reports.





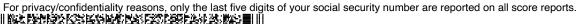
Diagnostic Score Report

Issued: August 5, 2022

BRET M MANZEL 5822 HANNAH PIERCE RD W APT R UNIVERSITY PLACE, WA 98467

DIAGNOSTIC INFORMATION Test **Test Date** 102 Elementary Education Subtest I July 30, 2022 **Number of** Questions **Domain/Competency** Questions Correct I. Reading and English Language Arts 0001 Language development 8 75% 0002 Phonics, word analysis, fluency 8 88% 0003 Reading comprehension, vocabulary 7 71% 0004 Purpose of texts, graphic sources 7 100% 0005 Written and oral communication 7 57% 37 78% **II. Social Studies** 0006 Government and economics 8 88% 7 0007 U.S. and world history 86% 0008 Geography and social studies 8 63% Total 23 78% 25% 50% 75% 100% Percent Correct

Examinee Name: BRET MANZEL Social Security Number: XXX-X3-2129





HOW TO READ YOUR NES SCORE REPORT

OVERVIEW

This score report provides your test results for the National Evaluation Series™ (NES®) test that you took on the test date indicated on your report.

<u>Cautions</u>. This score report is for your records only. This document may not be used to gain certification. States must receive scores from the Evaluation Systems group of Pearson to fulfill certification requirements. This test was not designed to compare your performance to that of other candidates. Your test score is used to compare your knowledge and skills to those required by various states and institutions in compliance with teacher certification requirements.

TEST RESULTS

<u>Test Results</u>. In this section, you will find your total test score for the test and date listed. This score is based on the number of items you answered correctly and is converted to a scale that ranges from 100 to 300. For those tests that include both multiple-choice and constructed-response sections, you can find each section's contribution to your total test score in the "Diagnostic Information" section of your score report.

<u>National Benchmark.</u> A score of 220 represents the National Benchmark for all NES tests. This score does not determine your passing status. Passing status is determined by the teacher certification agency in the state in which you are seeking certification. State-specific passing standards are available at www.nestest.com.

<u>Score Reporting</u>. In this section of your score report, you will find information about where your scores have been sent. The states and institutions listed on your score report are the selections you made during test registration.

TESTING HISTORY

This section shows the highest score you have earned on this test across all test attempts.

DIAGNOSTIC INFORMATION

This section of your score report contains information regarding your performance on each domain and competency on the test. This information can help you identify your relative strengths and weaknesses.

Please keep in mind that minor fluctuations in domain and competency scores are expected over repeated testing. While large differences in percent correct across competencies indicate relative strengths and weaknesses, small differences in competency performance may be due to these fluctuations in performance that are typical of multiple test administrations.

<u>Multiple-Choice Questions</u>. For the multiple-choice section, you will find the number of questions included in each domain and competency, as well as the percentage of these questions that you answered correctly.

<u>Constructed-Response Items</u>. If your test contained constructed-response items, you will find the number of score points for each item as well as your item score in this section of your score report.

If your constructed-response item score is labeled as "B," this means that you provided a blank response to this item.

If your constructed-response item score is labeled "U," this means that your response was designated as unscorable. A response is considered unscorable when it is unrelated to the assigned topic, when it is not primarily in the target language, when it is inaudible or illegible, or when it does not contain a sufficient amount of original work to score.

ADDITIONAL INFORMATION

<u>Retaking the Test</u>. You may retake the test by following the same registration procedures you completed for previous test administrations. Please note you must allow 30 days between test dates.

<u>Test Preparation Materials</u>. Study guides and practice tests are available at www.nestest.com.



Score Report Washington

Issued: August 5, 2022

BRET M MANZEL 5822 HANNAH PIERCE RD W APT R UNIVERSITY PLACE, WA 98467

		Your	Washington	
Test	Test Date	Test Score	Standard	Status
102 Elementary Education Subtest I	July 30, 2022	253	220	Pass
400 51 . 51 .: 0.1	July 20, 2022	253		220

Score Reporting

Your score has been released to the following state(s) and/or institution(s):

State(s): Washington

Institution(s): 234 The Evergreen State College (Olympia)

Examinee Name: BRET MANZEL

Social Security Number: XXX-X3-2129

For privacy/confidentiality reasons, only the last five digits of your social security number are reported on all score reports.



HOW TO READ YOUR WASHINGTON SCORE REPORT

OVERVIEW

This score report provides your test results for the National Evaluation Series™ test that you took on the test administration date indicated on your report.

<u>Cautions</u>. This score report is for your records only. This document may not be used to gain certification. States must receive scores from the Evaluation Systems group of Pearson to fulfill certification requirements. This test was not designed to compare your performance to that of other candidates. Your test score is used to compare your knowledge and skills to that required by various states and institutions in compliance with teacher certification requirements.

TEST RESULTS

<u>Test Results</u>. In this section you will find your total test score for the test and date listed. This score is based on the number of items you answered correctly and is converted to a scale that ranges from 100 to 300. For those tests that include both multiple-choice and constructed-response sections, you can find each section's contribution to your total test score in the "Diagnostic Information" section of your score report.

<u>Passing Status</u>. This section also contains your passing status. This status is reported as "Pass" or "Fail" based on comparing your total test score to the Washington Standard for this test. If your test score is greater than or equal to the Washington Standard then your status is "Pass." If your test score is less than the Washington Standard your status is "Fail." Please note that the score needed to pass this test may vary across states. For a full list of state passing standards, please visit www.nestest.com. Passing status is based upon the passing standards in place on the date you tested.

<u>Score Reporting</u>. In this section of your score report, you will find information about where your scores have been sent. The states and institutions listed on your score report are the selections you made during test registration.

ADDITIONAL INFORMATION

<u>Retaking the Test</u>. You may retake the test by following the same registration procedures you completed for previous test administrations. Please note you must allow 30 days between test dates.

Preparation Materials. Study guides and practice tests are available at www.west.nesinc.com.



Score Report

Issued: August 5, 2022

BRET M MANZEL 5822 HANNAH PIERCE RD W APT R UNIVERSITY PLACE, WA 98467

TEST RE	SULTS
---------	-------

Test Date Your Test Score National Benchmark
103 Elementary Education Subtest II July 30, 2022 231 220

To determine if your test score meets a state's minimum passing requirement, please refer to your state score report or go to www.nestest.com.

Score Reporting

Your score has been released to the following state(s) and/or institution(s): State(s): Washington

Institution(s): 234 The Evergreen State College (Olympia)

TESTING HISTORY

Highest Score as of August 5, 2022

TestTest DateYour Test ScoreNational Benchmark103 Elementary Education Subtest IIJuly 30, 2022231220

Examinee Name: BRET MANZEL Social Security Number: XXX-X3-2129

For privacy/confidentiality reasons, only the last five digits of your social security number are reported on all score reports.





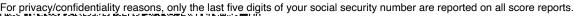
Diagnostic Score Report

Issued: August 5, 2022

BRET M MANZEL 5822 HANNAH PIERCE RD W APT R UNIVERSITY PLACE, WA 98467

DIAGNOSTIC INFORMATION Test **Test Date** 103 Elementary Education Subtest II July 30, 2022 **Number of** Questions **Domain/Competency** Questions Correct I. Mathematics 0001 Mathematical operations 8 50% 0002 Mathematical problem solving 8 75% 0003 Patterns, algebra, and functions 7 57% 0004 Geometry and measurement 7 86% Total 30 67% II. Science 7 0005 Life sciences 86% 0006 Physical and Earth/space sciences 8 75% 0007 Scientific inquiry 8 38% 23 Total 65% III. The Arts, Health, and Fitness 0008 Arts, health, and fitness 86% Total 86% 75% 25% 50% 100% Percent Correct

Examinee Name: BRET MANZEL Social Security Number: XXX-X3-2129







HOW TO READ YOUR NES SCORE REPORT

OVERVIEW

This score report provides your test results for the National Evaluation Series™ (NES®) test that you took on the test date indicated on your report.

<u>Cautions</u>. This score report is for your records only. This document may not be used to gain certification. States must receive scores from the Evaluation Systems group of Pearson to fulfill certification requirements. This test was not designed to compare your performance to that of other candidates. Your test score is used to compare your knowledge and skills to those required by various states and institutions in compliance with teacher certification requirements.

TEST RESULTS

<u>Test Results</u>. In this section, you will find your total test score for the test and date listed. This score is based on the number of items you answered correctly and is converted to a scale that ranges from 100 to 300. For those tests that include both multiple-choice and constructed-response sections, you can find each section's contribution to your total test score in the "Diagnostic Information" section of your score report.

<u>National Benchmark.</u> A score of 220 represents the National Benchmark for all NES tests. This score does not determine your passing status. Passing status is determined by the teacher certification agency in the state in which you are seeking certification. State-specific passing standards are available at www.nestest.com.

<u>Score Reporting</u>. In this section of your score report, you will find information about where your scores have been sent. The states and institutions listed on your score report are the selections you made during test registration.

TESTING HISTORY

This section shows the highest score you have earned on this test across all test attempts.

DIAGNOSTIC INFORMATION

This section of your score report contains information regarding your performance on each domain and competency on the test. This information can help you identify your relative strengths and weaknesses.

Please keep in mind that minor fluctuations in domain and competency scores are expected over repeated testing. While large differences in percent correct across competencies indicate relative strengths and weaknesses, small differences in competency performance may be due to these fluctuations in performance that are typical of multiple test administrations.

<u>Multiple-Choice Questions</u>. For the multiple-choice section, you will find the number of questions included in each domain and competency, as well as the percentage of these questions that you answered correctly.

<u>Constructed-Response Items</u>. If your test contained constructed-response items, you will find the number of score points for each item as well as your item score in this section of your score report.

If your constructed-response item score is labeled as "B," this means that you provided a blank response to this item.

If your constructed-response item score is labeled "U," this means that your response was designated as unscorable. A response is considered unscorable when it is unrelated to the assigned topic, when it is not primarily in the target language, when it is inaudible or illegible, or when it does not contain a sufficient amount of original work to score.

ADDITIONAL INFORMATION

<u>Retaking the Test</u>. You may retake the test by following the same registration procedures you completed for previous test administrations. Please note you must allow 30 days between test dates.

<u>Test Preparation Materials</u>. Study guides and practice tests are available at www.nestest.com.



Score Report Washington

Issued: August 5, 2022

BRET M MANZEL 5822 HANNAH PIERCE RD W APT R UNIVERSITY PLACE, WA 98467

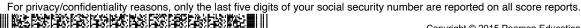
	Your W	Washington	
est Date T		•	Status
30, 2022	231	220	Pass
Ī	est Date T 30, 2022	est Date Test Score	est Date Test Score Standard

State(s): Washington

Institution(s): 234 The Evergreen State College (Olympia)

Examinee Name: BRET MANZEL

Social Security Number: XXX-X3-2129





HOW TO READ YOUR WASHINGTON SCORE REPORT

OVERVIEW

This score report provides your test results for the National Evaluation Series™ test that you took on the test administration date indicated on your report.

<u>Cautions</u>. This score report is for your records only. This document may not be used to gain certification. States must receive scores from the Evaluation Systems group of Pearson to fulfill certification requirements. This test was not designed to compare your performance to that of other candidates. Your test score is used to compare your knowledge and skills to that required by various states and institutions in compliance with teacher certification requirements.

TEST RESULTS

<u>Test Results</u>. In this section you will find your total test score for the test and date listed. This score is based on the number of items you answered correctly and is converted to a scale that ranges from 100 to 300. For those tests that include both multiple-choice and constructed-response sections, you can find each section's contribution to your total test score in the "Diagnostic Information" section of your score report.

<u>Passing Status</u>. This section also contains your passing status. This status is reported as "Pass" or "Fail" based on comparing your total test score to the Washington Standard for this test. If your test score is greater than or equal to the Washington Standard then your status is "Pass." If your test score is less than the Washington Standard your status is "Fail." Please note that the score needed to pass this test may vary across states. For a full list of state passing standards, please visit www.nestest.com. Passing status is based upon the passing standards in place on the date you tested.

<u>Score Reporting</u>. In this section of your score report, you will find information about where your scores have been sent. The states and institutions listed on your score report are the selections you made during test registration.

ADDITIONAL INFORMATION

<u>Retaking the Test</u>. You may retake the test by following the same registration procedures you completed for previous test administrations. Please note you must allow 30 days between test dates.

Preparation Materials. Study guides and practice tests are available at www.west.nesinc.com.